# **Product Environmental Profile**

#### **Weather Protected Switch Socket**







#### **General information**

Representative product

Weather Protected Switch Socket - WSC227/2-RG

Description of the product

The main purpose of the Weather Protected Switch Socket is to offer chemical resistant properties which can be used in the strong chemicals environments.

**Functional unit** 

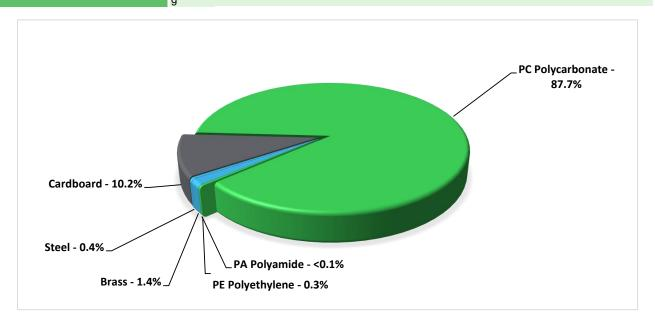
Connect/Disconnect during 20 years the plug of a load consuming 10A under a voltage of 250V while protecting the user from direct contact with live parts and with a protection of class IP53 in accordance with the standard IEC 60529 and IK05 in accordance with the standard IEC 62262.

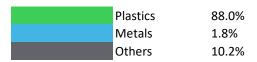
### Constituent materials

Reference product mass

277.26

including the product, its packaging and additional elements and accessories





### Substance assessment

Products of this range are designed in conformity with the requirements of the RoHS directive (European Directive 2011/65/EU of 8 June 2011) and do not contain, or only contain in the authorised proportions, lead, mercury, cadmium, hexavalent chromium or flame retardants (polybrominated biphenyls - PBB, polybrominated diphenyl ethers - PBDE) as mentioned in the Directive

Details of ROHS and REACH substances information are available on the Schneider-Electric Green Premium website http://www2.schneider-electric.com/sites/corporate/en/products-services/green-premium/green-premium.page

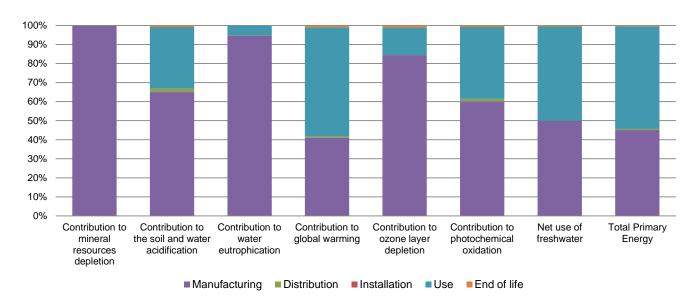
## Additional environmental information

	The Weather Protected Switch Socket presents the following relevent environmental aspects					
Manufacturing	Manufactured at a Schneider Electric production site ISO14001 certified					
Distribution	Weight and volume of the packaging optimized, based on the European Union's packaging directive Packaging weight is 28.3 g, consisting of cardboard(97%), PE film(3%)					
Installation	Ref WSC227/2-RG does not require any installation operations					
Use	The product does not require special maintenance operations.					
End of life	End of life optimized to decrease the amount of waste and allow recovery of the product components and materials  No special end-of-life treatment required. According to countries' practices this product can enter the usual end-of-life treatment process.					
	Based on "ECO'DEEE recyclability and recoverability calculation method"  Recyclability potential: 49% (version V1, 20 Sep. 2008 presented to the French Agency for Environment and Energy Management: ADEME).					

# **Environmental impacts**

Reference life time	20 years					
Product category	Power socket					
Installation elements	No special components needed					
Use scenario	Load rate: 50 % of In Use rate: 50% of the RLT					
Geographical representativeness	China					
Technological representativeness	The main purpose of the Weather Protected Switch Socket is to offer chemical resistant properties which can be used in the strong chemicals environments.					
	Manufacturing	Installation	Use	End of life		
Energy model used	Energy model used: Thailand	Electricity mix; AC; consumption mix, at consumer; 220V; CN	Electricity mix; AC; consumption mix, at consumer; 220V; CN	Electricity mix; AC; consumption mix, at consumer; 220V; CN		

Compulsory indicators	Weather Protected Switch Socket - WSC227/2-RG						
Impact indicators	Unit	Total	Manufacturing	Distribution	Installation	Use	End of Life
Contribution to mineral resources depletion	kg Sb eq	5.73E-06	5.71E-06	1.43E-09	0*	1.17E-08	7.25E-10
Contribution to the soil and water acidification	kg SO <sub>2</sub> eq	8.98E-03	5.84E-03	1.63E-04	6.51E-06	2.90E-03	7.36E-05
Contribution to water eutrophication	kg PO <sub>4</sub> 3- eq	1.49E-02	1.41E-02	3.76E-05	1.83E-06	7.65E-04	2.15E-05
Contribution to global warming	kg CO <sub>2</sub> eq	4.67E+00	1.92E+00	3.58E-02	1.57E-03	2.67E+00	4.37E-02
Contribution to ozone layer depletion	kg CFC11 eq	1.48E-07	1.25E-07	7.25E-11	0*	2.13E-08	1.65E-09
Contribution to photochemical oxidation	kg C <sub>2</sub> H <sub>4</sub> eq	9.09E-04	5.47E-04	1.17E-05	4.87E-07	3.42E-04	7.61E-06
Resources use	Unit	Total	Manufacturing	Distribution	Installation	Use	End of Life
Net use of freshwater	m3	6.04E-03	3.02E-03	3.20E-06	0*	2.98E-03	3.49E-05
Total Primary Energy	MJ	8.13E+01	3.66E+01	5.06E-01	2.03E-02	4.37E+01	3.54E-01



Optional indicators		Weather Protected Switch Socket - WSC227/2-RG					
Impact indicators	Unit	Total	Manufacturing	Distribution	Installation	Use	End of Life
Contribution to fossil resources depletion	MJ	7.27E+01	3.15E+01	5.03E-01	2.01E-02	4.04E+01	2.85E-01
Contribution to air pollution	m³	3.68E+02	8.65E+01	1.52E+00	6.83E-02	2.77E+02	2.58E+00
Contribution to water pollution	m³	7.65E+02	6.22E+02	5.88E+00	2.35E-01	1.33E+02	3.22E+00
Resources use	Unit	Total	Manufacturing	Distribution	Installation	Use	End of Life
Use of secondary material	kg	4.24E-04	4.24E-04	0*	0*	0*	0*
Total use of renewable primary energy resources	MJ	3.04E+00	7.92E-01	6.74E-04	0*	2.24E+00	3.93E-04
Total use of non-renewable primary energy resources	MJ	7.82E+01	3.58E+01	5.05E-01	2.03E-02	4.15E+01	3.54E-01
Use of renewable primary energy excluding renewable primary energy used as raw material	MJ	2.49E+00	2.48E-01	6.74E-04	0*	2.24E+00	3.93E-04
Use of renewable primary energy resources used as raw material	MJ	5.44E-01	5.44E-01	0*	0*	0*	0*
Use of non renewable primary energy excluding non renewable primary energy used as raw material	MJ	6.94E+01	2.71E+01	5.05E-01	2.03E-02	4.15E+01	3.54E-01
Use of non renewable primary energy resources used as raw material	MJ	8.77E+00	8.77E+00	0*	0*	0*	0*
Use of non renewable secondary fuels	MJ	0.00E+00	0*	0*	0*	0*	0*
Use of renewable secondary fuels	MJ	0.00E+00	0*	0*	0*	0*	0*
Waste categories	Unit	Total	Manufacturing	Distribution	Installation	Use	End of Life
Hazardous waste disposed	kg	8.87E-01	4.36E-01	0*	0*	8.62E-02	3.65E-01
Non hazardous waste disposed	kg	3.36E+00	2.88E+00	1.27E-03	8.78E-04	4.85E-01	1.09E-03
Radioactive waste disposed	kg	1.49E-03	1.47E-03	9.05E-07	0*	1.60E-05	1.71E-06
Other environmental information	Unit	Total	Manufacturing	Distribution	Installation	Use	End of Life
Materials for recycling	kg	1.72E-01	2.66E-02	0*	2.75E-02	0*	1.18E-01
Components for reuse	kg	0.00E+00	0*	0*	0*	0*	0*
Materials for energy recovery	kg	6.93E-03	0*	0*	0*	0*	6.93E-03
Exported Energy	MJ	8.66E-05	8.14E-06	0*	7.85E-05	0*	0*

<sup>\*</sup> represents less than 0.01% of the total life cycle of the reference flow

Life cycle assessment performed with EIME version EIME v5.8.1, database version 2016-11 in compliance with ISO14044.

The manufacturing phase is the life cycle phase which has the greatest impact on the majority of environmental indicators (based on compulsory indicators).

Please note that the values given above are only valid within the context specified and cannot be used directly to draw up the environmental assessment of an installation.

Registration number	ENVPEP130201EN_V1	Drafting rules	PCR-ed3-EN-2015 04 02
Date of issue	10/2019	Supplemented by	PSR-0005-ed2-EN-2016 03 29
Validity period	5 years	Information and reference documents	www.pep-ecopassport.org

Independent verification of the declaration and data

Internal X External

The elements of the present PEP cannot be compared with elements from another program.

Document in compliance with ISO 14021:2016 « Environmental labels and declarations - Self-declared environmental claims (Type II environmental labelling) »

Schneider Electric Industries SAS

Country Customer Care Center http://www.schneider-electric.com/contact

35, rue Joseph Monier

CS 30323

F- 92506 Rueil Malmaison Cedex RCS Nanterre 954 503 439 Capital social 896 313 776 €

www.schneider-electric.com Published by Schneider Electric

ENVPEP130201EN\_V1 © 2019 - Schneider Electric – All rights reserved 10/2019